

Content

- 1. Outline of CheonBo Evaluation
- 2. Guide for Applicants
- 3. Guide for Church Leaders
- 4. Guide for Evaluation Committee
- 5. Appendix
 - 1) How to create a signature image.



HOMEOutlineApplicantChurch
LeaderEvaluation
CommitteeAdministrat
ionSignature
Image





HOME Outline Applicant Church Leader Committee ion Image

Principle Significance of CheonBo





Heavenly Tribal Messiah Victors



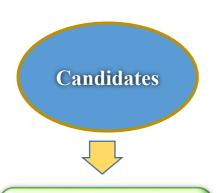
A person who fulfilled the Purpose of Creation

A person who fulfilled the Purpose of Creation

- A person who fulfilled the Three Great Blessings
- A person who attained the divine-spirit stage, accomplished Four Great Realms of Heart and Three Great Kingships
- Filial child, patriot, saint, divine son or daughter
- A person who loves Heaven, loves humanity and loves his or her nation



Evaluation Process



- Application form for CheonBo Evaluation
- Certificate of Confirmation for the Completion of the Ancestor Blessing
- Certificate of Confirmation for the Completion of the Tribal Blessing of 430 couples
- Certificate of Offering HTM Blessing Donation or Agreement of Offering HTM Blessing Donation



3 Members, Including National Leader



Regional Evaluation Committee

6-7 Members, Including Regional Group Chair and Subregional Director



International Evaluation Committee

- Sub-committee
- Main Committee



HOME	Outling	Annlicent	<u>Church</u>	Evaluation	<u>Administrat</u>	<u>Signature</u>	
HOME	Outline	<u>Applicant</u>	<u>Leader</u>	Committee	<u>ion</u>	<u>Image</u>	

Classification	Content	Standard	Proof	Passed Evaluation
Ancestor Blessing	• Ancestor Blessing of 430generation	Completion	Certificate issued by the CB Training Center	'Yes' or 'No'
Tribal Blessing	Tribal Blessing of 430 couplesBlessing Donation	Completion	Certificate issued by the Regional Headquarter s	'Yes' or 'No'
Basic Life of Faith	• Sunday Service • Tithing	Level of Regular Member	Confirmatio n by Church leader	'Yes' or 'No'
Other	 CheonBo Holy Wine Ceremony CheonBo Registration Blessing Ceremony 	Participation	Confirmatio n by Church leader	'Yes' or 'No'



HOMEOutlineApplicantChurch LeaderEvaluation CommitteeAdministrat ionSignature Image

Evaluation Schedule

Month	5	6	7	8	9
l Schedule	8.60thAnni versaryof True Parents' Holy Wedding			Day	4. 8thAnnivers ary of True Father's Holy Ascension (HC)
Evaluati on Schedule	Registration	Registration	Evaluation	Display Preparation	



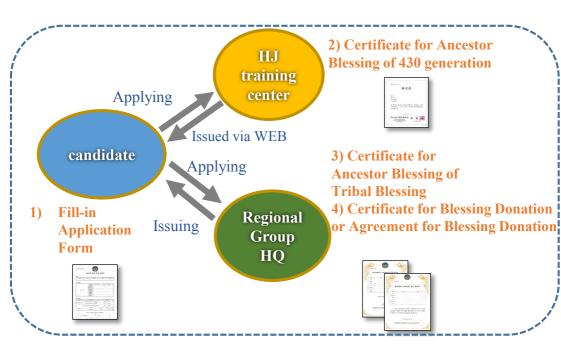
HOMEOutlineApplicantChurch LeaderEvaluation CommitteeAdministrat ionSignature Image





HOME Outline Applicant Church Leader Committee ion Image


Application Process for Evaluation

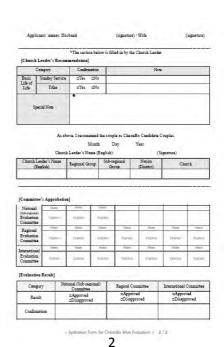




Preparation of Application Form

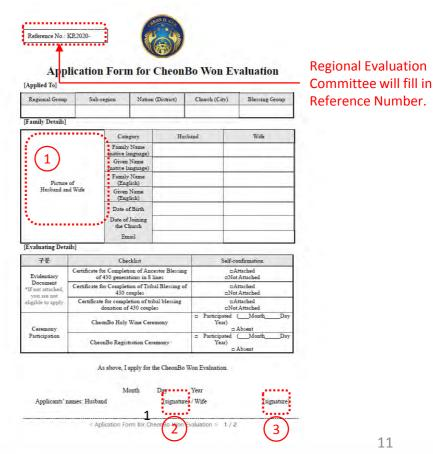
 CheonBo Candidate Couples will fill in the first page of the Application Form on a personal computer.





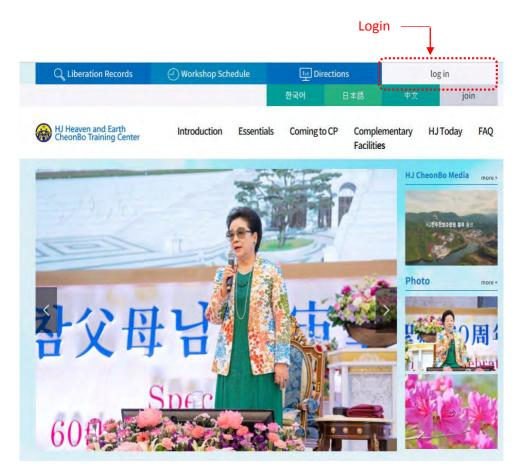


- For the instructions to insert (1) Picture of husband and wife 23 Signature image, please refer to the CheonBo Evaluation Manual [Appendix 1 How to Create a Signature Image].
- For the Reference Number, Regional Evaluation Committee will fill in



Certificate of Confirmation for the Completion of the Ancestor Blessing

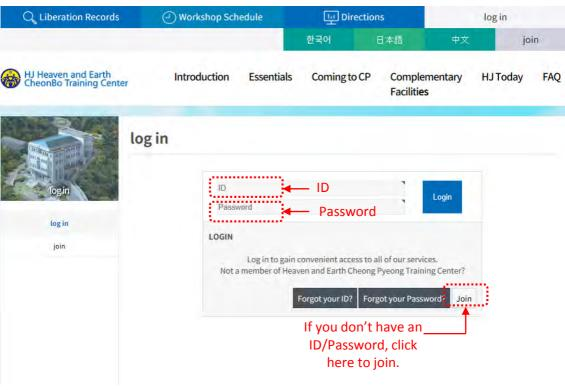
 Log in to HJ Heaven and Earth CheonBo Training Center Website (https://kr.hjcbt.org)





HOME	Orașii a	A 15 4	<u>Church</u>	Evaluation	Administrat	<u>Signature</u>
<u>HOME</u>	<u>Outline</u>	<u>Applicant</u>	<u>Leader</u>	<u>Committee</u>	<u>ion</u>	<u>Image</u>

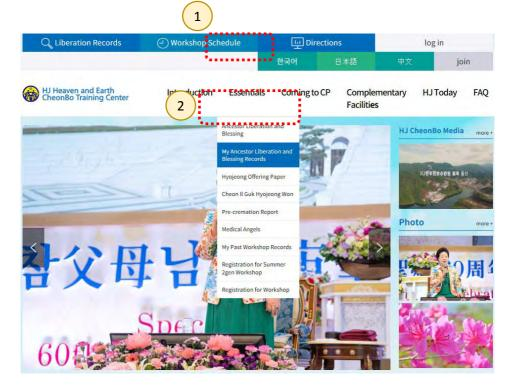
- Enter your user ID/Password.
- If you don't have an ID/Password, please join the website first.





****	0.41	A 45 .	<u>Church</u>	Evaluation	Administrat	_Signature
<u>HOME</u>	<u>Outline</u>	<u>Applicant</u>	Leader	Committee	ion	Image

- ① Click [Essential] button
- ② Click [My Ancestor Liberation and Blessing Record] button.





Click the button [Send my record by email.]



^{*}English version of website is under development.



HOME O 4	0.40	A 11 /	<u>Church</u>	Evaluation	<u>Administrat</u>	<u>Signature</u>
<u>HOME</u>	<u>Outline</u>	<u>Applicant</u>	<u>Leader</u>	<u>Committee</u>	<u>ion</u>	<u>Image</u>

- Click [OK] button in the confirm message.
- Save the file sent to your registered email when you sign up.



^{*}English version of website is under development.



HOME Outline Applicant Church Leader Committee ion Image

Certificate of Confirmation for the Completion of the Tribal Blessing

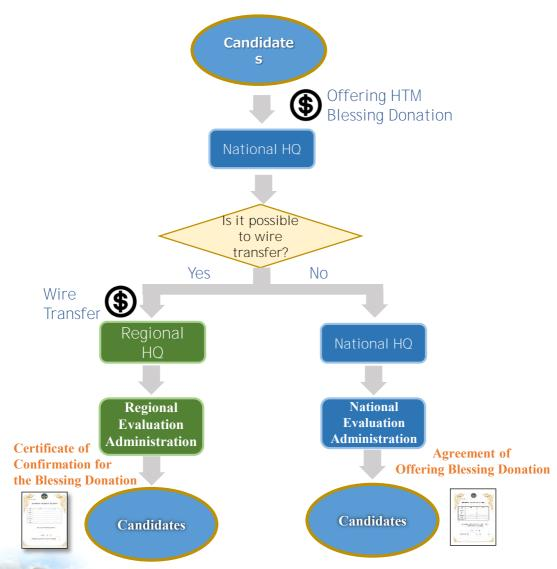
 Request the [Certificate of Confirmation for the Completion of the Tribal Blessing] to the person in charge of your regional evaluation through your church leader.





HOMEOutlineApplicantChurch LeaderEvaluation CommitteeAdministrat ionSignature Image

Issue 'Certificate of Confirmation for the Blessing Donation Offering 'or 'Agreement of Offering Blessing Donation'




HOMEOutlineApplicantChurch
LeaderEvaluation
CommitteeAdministrat
ionSignature
Image

Guide for Church Leaders



Preparation of Application Form

Church Leader of CheonBo Candidate Couples will fill in the second page of Application Form for [Church Leader's Recommendation]



Fill in [Church Leader's Recommendation] *The section below is filled in by the Church Leader

2



- ① For confirming the basic life of faith such as attending the Sunday service and offering tithing, refer to the standards of a 'regular member' in your regional group.
- ② For the instruction to insert a church leader's signature image, please refer to [How to insert signature image]

For confirming the basic life of faith, please refer to the [Standard of a Regular Member]

As above, I recommend the couple as CheonBo Candidate Couples.

Month Day Year
Church Leader's Name (English):

Insert church leader's signature image



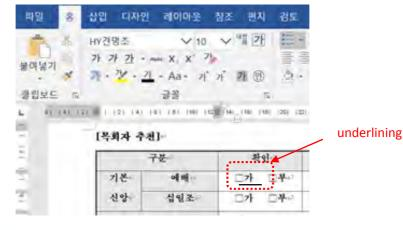
HOME Outline Applicant Church Leader Committee ion Image

Method of marking 'YES' or 'NO' for Basic Life of Faith

- ① Select 'YES' or 'NO'.
- 2 Click the [Underline] icon [Underline] icon



Ex. If you select 'YES'





HOME Outline Applicant Church Leader Committee ion Image

Applying Evaluation





- CheonBo Application Form
- Certificate of Confirmation for the Completion of the Ancestor Blessing
- Certificate of Confirmation for the Completion of the Tribal Blessing
- Certificate of Confirmation for the Blessing Donation Offering or Agreement of Offering Blessing Donation

Church Leader

Fill in [Church leader's recommendation] of CheonBo Application Form



National
Evaluation
Administration

- CheonBo Application Form
- Certificate of Confirmation for the Completion of the Ancestor Blessing
- Certificate of Confirmation for the Completion of the Tribal Blessing
- Certificate of Confirmation for the Blessing Donation Offering or Agreement of Offering Blessing Donation



HOMEOutlineApplicantChurch LeaderEvaluation CommitteeAdministrat ionSignature Image

Guide for Evaluation Committee



National Evaluation Process

Applicant's Church Leader

- CheonBo Application Form
- Certificate of Confirmation for the Completion of the Ancestor Blessing
- Certificate of Confirmation for the Completion of the Tribal Blessing
- Certificate of Confirmation for the Blessing Donation Offering or Agreement of Offering Blessing Donation



National Evaluation Administration Requesting Evaluation Approval

National Evaluation Committee

Replying to the request

Applying to Regional Evaluation Committee

Regional Evaluation Administration

Applying for the Evaluation



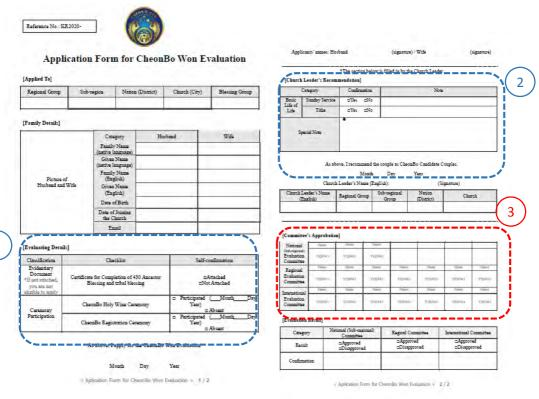
Regional Evaluation Process





Evaluation Administrative Work

- For the Standard of Evaluation, please refer to the [Guide for Evaluation Process for CheonBo Won Hall of Honor]
- Evaluate the CheonBo candidate couples by referring to 1
 [Evaluation Details] and 2 [Church Leader's Recommendation]
- Enter the evaluation result in the application form (3) [Committee's Approbation]





Entering the Committee's Approbation and Evaluation Result.

- Enter your name in ③[Committee's Approbation], and mark the approval of evaluation with 'YES' or 'NO'
- The chair of Evaluation Committee (National Evaluation Committee: National leader, Regional Evaluation Committee: Regional Group Chair will fill in [Committee's Approbation], and mark 'YES' or 'NO' in 4 [Evaluation Result]

National	Name	Name	Name		1		
(Sub-regional) Evaluation Committee	YES/NO	YES/NO	YES/NO				
Regional	Name						
Evaluation Committee	YES/NO						
International -	Name						
Evaluation Committee	YES/NO						

 [Evaluation Result]

 Category
 National (Sub-regional) Committee
 Regioal Committee
 International Committee

 Result
 □Approved □Approved □Disapproved
 □Approved □Disapproved

 Confirmation
 □Disapproved



Method of Marking YES' or 'NO'

- ① Select 'YES' or 'NO'
- ② Click [Underline] icon





Ex. If you select 'YES'

[Committee's Approbation]

National	Name	Name	Name
(Sub-regional) Evaluation Committee	YES/NO	YES/NO	YES/NO
Regional	Name	Name	Name
Evaluation Committee	YES/NO	YES/NO	YES/NO
International -	Name	Name	Name
Evaluation Committee	YES/NO	YES/NO	YES/NO



HOME	HOLE O 4	A 11 /	<u>Church</u>	Evaluation	Administrat	_Signature
<u>HOME</u>	Outline	<u>Applicant</u>	<u>Leader</u>	<u>Committee</u>	<u>ion</u>	<u>Image</u>



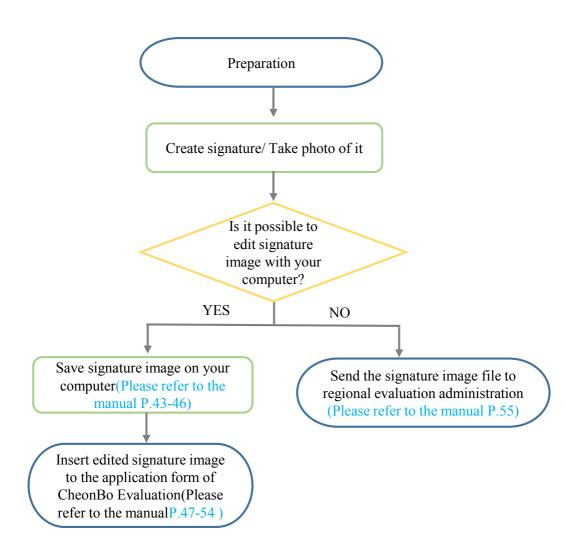


HOMEOutlineApplicantChurch
LeaderEvaluation
CommitteeAdministrat
ionSignature
Image





Outline of Creating Signature Image



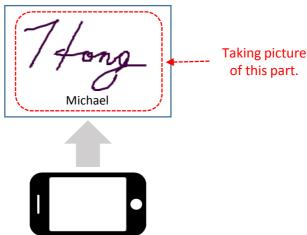


Step1: Preparation

- A4 paper
- Black Maker(Medium or Bold)
- Mobile phone

Step2: Taking signature photo

- Write your signature on A4 paper (white paper) horizontally.
- Write your name under your signature.
- 'Signature + your name' Taking full picture with a mobile phone.





Step3: Editing the signature image on a personal computer

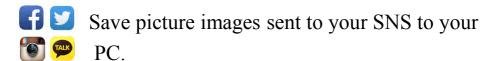
Send the signature photo taken on your mobile phone to your PC via SNS or Email.



①Send photos taken on your phone to your SNS/Mail

②Open the SNS/Email on your PC

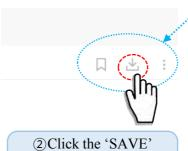








①Click the transmitted signature image (click once on the left mouse button)



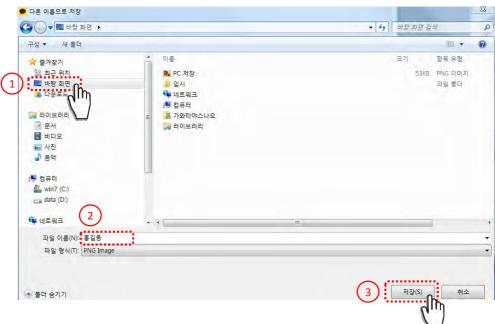
icon(click once on the left side of mouse)



Save a picture image to your desktop.

- 1. Click Desktop icon (click once on the left mouse button)
- 2. Make the file name with your own name
- 3. Click 'Save' button (click once on the left mouse button)







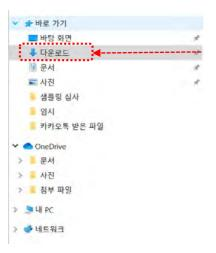


Save transmitted signature image to your PC

Ex. M



The signature image is saved to 'Download'




The signature image is saved to 'Download'



Step4: Inserting the signature image to Application Form

Open a file of signature image stored on your PC

Open the file saved on your desktop

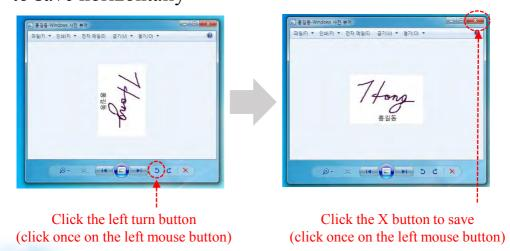


Open the file saved on 'Download'

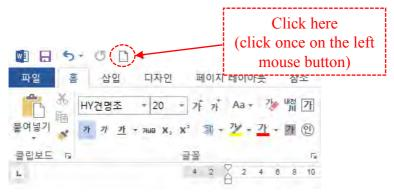




Save a signature image horizontally If the signature image is vertical, turn the image file to save horizontally

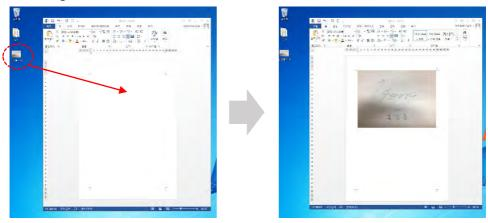


Click [New word] to open a new document



Insert a signature image saved on the desktop/download into a new document

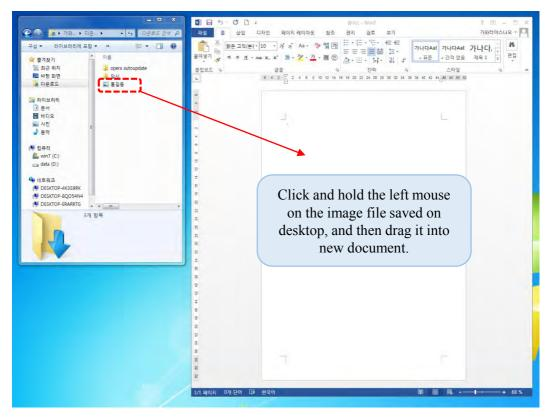
Desktop



Click and hold the left mouse on the image file saved on desktop, and drag it into new document.

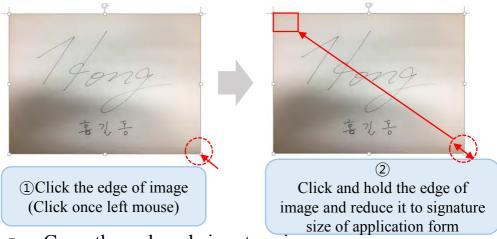
HOME O 4.	A 11 /	<u>Church</u>	Evaluation	Administrat	_Signature	
<u>HOME</u>	<u>Outline</u>	<u>Applicant</u>	<u>Leader</u>	<u>Committee</u>	<u>ion</u>	<u>Image</u>

Download





Reduce a signature image inserted in a new document.

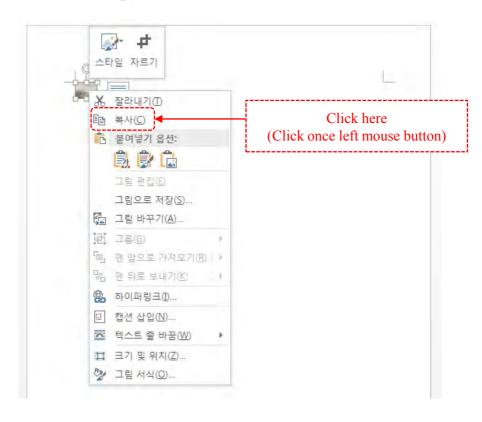


- Copy the reduced signature image
 - Click the reduced signature image(Click once left mouse)



HOME O 41.	A 11 /	<u>Church</u>	Evaluation	<u>Administrat</u>	<u>Signature</u>	
<u>HOME</u>	<u>Outline</u>	<u>Applicant</u>	<u>Leader</u>	Committee	<u>ion</u>	<u>Image</u>

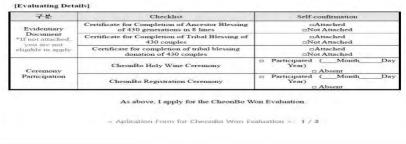
- Click once right mouse button
- Click 'Copy' button





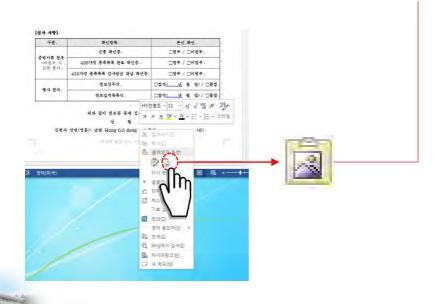
Insert the signature image into the (signature) of the application form

Delete the letter (signature) next to the applicant's name



- Applicants' names: Husband

 Click once right mouse button
- Click on 'Picture' icon in the 'Paste option'



(signature)

Completing the insertion of the signature image into the application form





Towns Process	1					
Regional Group	Sul	-region	Nation (District)	Church (City)	Blessing Group
[Family Detail:]						
		Cate	gory	Hus	band	Wife
		Family (native la				
		Given	Name			
		(native la Family				
Picture o		(Engi				
Husband and	Wife	Given Name (English) Date of Birth Date of Joining the Church				
		Email				
32 7 5 S						
Evaluating Detail	ls]					
Classification		Chec	klist		Self-confirmation	
Evidentiary Document *If not attached, you are not	Certificate for Completion of 43 Blessing and tribal blessi					ttached Attached
elizable to apply					D Participated	Month D
		TO THE PERSON			Want	

Classification	Checklist	Self-confirmation DAttached DNot Attached		
Evidentiary Document *If not attached, you are not shable to apply	Certificate for Completion of 430 Ancestor Blessing and tribal blessing			
Ceremony Participation	ChecaBo Holy Wine Ceramony	□ Participated (Month Day Year) □ Absent		
	CheonBo Registration Ceremony	□ Participated (MonthDay Year) □ Absent		

Applicants' names: Husband



(signature)



If you can't save the signature image on your computer..

Send photos taken with mobile phone to regional Evaluation administration via SNS or e-mail.



Please send the photo taken with mobile phone to regional evaluation administration via application/email.



Reference No.: EUME 2020-00



Application Form for CheonBo Won Evaluation

[Applied To]

Regional Group	Sub-region	Nation (District)	Church (City)	Blessing Group	

[Family Details]

	Category	Husband	Wife
	Family Name (native language)		
	Given Name (native language)		
Picture of	Family Name (English)		
Husband and Wife	Given Name (English)		
	Date of Birth		
	Date of Joining the Church		
	Email		

[Evaluating Details]

Classification	Checklist	Self-confirmation		
Evidentiary Document *If not attached, you are not eligible to apply	Certificate for Completion of 430 Ancestor Blessing and tribal blessing	□Attached □Not Attached		
Ceremony Participation	CheonBo Holy Wine Ceremony	☐ Participated (MonthDay Year) ☐ Absent		
	CheonBo Registration Ceremony	☐ Participated (MonthDay Year) ☐ Absent		

As above,	I apply	for the	CheonBo	Won I	∃valuatıon.
-----------	---------	---------	---------	-------	-------------

	Month	Day	Year	
Applicants' names: Husband		(signat	ure) / Wife	(signature)

*The section below is filled in by the Church Leader

[Church Leader's Recommendation]

(Category		mation	Note
Basic Life of	Sunday Service	□Yes	□No	
Life	Tithe	□Yes	□No	
Sp	pecial Note	•		

As above, I recommend the couple as CheonBo Candidate Couples.

Month Day Year

Church Leader's Name (English):

(Signature)

Church Leader's Name (English)	Regional Group	Sub-regional Group	Nation (District)	Church	

[Committee's Approbation]

National	Name	Name	Name				
(Sub-regional) Evaluation Committee	YES/NO	YES/NO	YES/NO				
Dagional	Name						
Regional Evaluation Committee	YES/NO						
International	Name						
International Evaluation Committee	YES/NO						

[Evaluation Result]

Category	National (Sub-regional) Committee	Regioal Committee	International Committee
Result	□Approved □Disapproved	□Approved □Disapproved	□Approved □Disapproved
Confirmation			



Reference No. EUME 2020-00

Certificate of Confirmation Completion of the Tribal Blessing of 430 couples

Category	Husband	Wife
Full Name		
Blessing		
Group		
Regional		
Group		
Sub-region		
District		
(Nation)		
Church		
(City)		

The husband and wife named above have completed the Tribal Messiah Blessing of 430 couples and expanded the heavenly lineage. We hereby confirm that they have accomplished their Heavenly Tribal Messiah mission through the horizontal Blessing of their tribe.

Month Day 2020 Year

Family Federation for World Peace and Unification (Regional Group, District/National Leader)



Reference No. EUME 2020-00

Certificate of Offering HTM Blessing Donation

Category	Husband	Wife
Full name		
Blessing		
Region		
Sub-region		
District(Nation)		
Church		
Donation		,
Amount		

We hereby certify that the couple mentioned above has offered the HTM Blessing Donation.

Month Day 2020 Year

Family Federation for World Peace and Unification (Regional Group, Regional Leader)



Reference No. EUME 2020-00

Certificate of Agreement of Offering Blessing Donation

Category	Husband	Wife
Full name		
Blessing		
Region		
Sub-region		
District(Nation)		
Church		
Donation		
Amount		

We hereby certify that the couple mentioned above has agreed to offer the remaining amount of the HTM Blessing Donation within the next three years.

Month Day 2020 Year

Family Federation for World Peace and Unification (Regional Group, Regional Leader)

Group Standard

\$ 1,10 = € 1

Group 1 \$20 - \$8600 or €7820	
1	Faroe Islands
2	Iceland
3	Liechtenstein
4	Luxembourg
5	Monaco
6	Norway
7	Qatar
8	Switzerland

Group 2 \$10 - \$4300 or €3870		
9	Denmark	
10	Gibraltar	
11	Ireland	
12	Isle of Man	
13	Sweden	

Ş	Group 3 \$7 - \$3010 or €2710		
14	Andorra		
15	Austria		
16	Belgium		
17	Finland		
18	France		
19	Germany		
20	Greenland		
21	Israel		
22	Netherlands		
23	United Arab Emirates		
24	United Kingdom		

	Group 4 \$5 - \$2150 or €1935	
25	Italy	
26	Kuwait	
27	St Pierre and Miquelor	1
28	San Marino	
29	Spain	

	Group 5		
Ç	\$3 - \$1290 or €1160		
30	Bahrain		
31	Croatia		
32	Cyprus		
33	Czech Republic		
34	Estonia		
35	Greece		
36	Guadeloupe		
37	Hungary		
38	Latvia		
39	Lithuania		
40	Malta		
41	Oman		
42	Poland		
43	Portugal		
44	Reunion		
45	Saudi Arabia		
46	Slovakia		
47	Slovenia		
48	Turkey		

Group 6		
\$2 - \$860 or €780		
49	Albania	
50	Algeria	
51	Armenia	
52	Azerbaijan	
53	Belarus	
54	Bosnia and Herzegovina	
55	Bulgaria	
56	Egypt	
57	Georgia	
58	Iran	
59	Iraq	
60	Jordan	
61	Kosovo	
62	Lebanon	
63	Libya	
64	Macedonia	
65	Moldova	
66	Montenegro	
67	Morocco	
68	Romania	
69	Russia	
70	Serbia	
71	Tunisia	
72	Ukraine	

Group 7	
\$1 - \$430 or €390	
73	Afghanistan
74	Pakistan
75	Palestinian Authority
76	Syria
77	Yemen